MID-INFRARED IMAGING OF A CIRCUMSTELLAR DISK AROUND HR 4796: MAPPING THE DEBRIS OF PLANETARY FORMATION

D. W. Koerner, 1,2 M. E. Ressler, 1 M. W. Werner, 1 and D. E. Backman 3 Received 1998 April 22; accepted 1998 June 12; published 1998 July 17

ABSTRACT

We report the discovery of a circumstellar disk around the young A0 star HR 4796 in thermal infrared imaging carried out at the W. M. Keck Observatory. By fitting a model of the emission from a flat dusty disk to an image at $\lambda = 20.8~\mu m$, we derive a disk inclination, $i = 72^{\circ + 6^{\circ}}_{-9^{\circ}}$ from face-on, with the long axis of emission at P.A. $28^{\circ} \pm 6^{\circ}$. The intensity of emission does not decrease with radius, as expected for circumstellar disks, but *increases* outward from the star, peaking near both ends of the elongated structure. We simulate this appearance by varying the inner radius in our model and find an inner hole in the disk with radius $R_{\rm in} = 55 \pm 15~{\rm AU}$. This value corresponds to the radial distance of our own Kuiper belt and may suggest a source of dust in the collision of cometesimals. By contrast with the appearance at $20.8~\mu m$, excess emission at $\lambda = 12.5~\mu m$ is faint and concentrated at the stellar position. Similar emission is also detected at $20.8~\mu m$ in residual subtraction of the best-fit model from the image. The intensity and ratio of flux densities at the two wavelengths could be accounted for by a tenuous dust component that is confined within a few AU of the star with mean temperature of a few hundred degrees K, similar to that of zodiacal dust in our own solar system. The morphology of dust emission from HR 4796 (age 10 Myr) suggests that its disk is in a transitional planet-forming stage, between that of massive gaseous protostellar disks and more tenuous debris disks such as the one detected around Vega.

Subject headings: infrared: stars — planetary systems — stars: formation — stars: individual (HR 4796)

1. INTRODUCTION

It is now well over a decade since coronagraphic imaging of stellar light scattered by a disk around β Pictoris provided circumstantial evidence for the presence of an extrasolar planetary system (Smith & Terrile 1984). Since then, coronagraphic and adaptive-optics searches have continued the guest for additional examples (Smith, Fountain, & Terrile 1992; Kalas & Jewitt 1995), but none have been successful at imaging light scattered by dust around similar IRAS-selected candidates (see Table VII from Backman & Paresce 1993, for example). This failure was originally interpreted to suggest that the disk around β Pic is highly unusual (Smith et al. 1992), but subsequent identification of a few other main-sequence A stars with fractional infrared excesses of the same magnitude has been used to argue that ~20% of all A-type stars pass through an early phase like that of β Pic (Jura et al. 1998). If true, the failure to image other candidates is likely due to their greater distance; limitations in current coronagraphic techniques would prevent detection of even β Pic's disk if it were several times farther away (cf. Kalas & Jewitt 1996). An alternate approach is suggested by successful imaging of the thermal dust emission from the disk around β Pic at mid-infrared wavelengths (Lagage & Pantin 1994; Pantin, Lagage, & Artymowicz 1997). As part of an effort to take full advantage of this technique, we present thermal infrared imaging of the circumstellar environment of HR 4796, a more distant A0 star (Houk 1982) thought to have a disk similar to that of β Pic on the basis of its IRAS excess (Jura 1991; Jura et al. 1993, 1995, 1998).

At a distance of 67 \pm 3 pc (π = 14.91 \pm 0.75 mas; *Hipparcos* Catalog), HR 4796 is $3\frac{1}{2}$ times farther away than β Pic (d = 19.3 \pm 0.2 pc; π = 51.87 \pm 0.51 mas), but it exhibits a

strong *IRAS* excess with optical depth estimated to be twice as large (Jura 1991). An M dwarf companion is detected 7...7 (~500 AU) from the star and is believed to be physically bound on the basis of common proper motion (Jura et al. 1993).

The age of the system is estimated to be t=10 Myr on the basis of isochrone fitting (Stauffer et al. 1995; Jura et al. 1998), in keeping with its identification as an outlying member of the Centaurus-Lupus association (Jura et al. 1993) with average age t=12-15 Myr (de Geus, de Zeeuw, & Lub 1989). This age is younger than other well-known members of the Vega class ($t\sim100$ Myr) and suggests that HR 4796 may be somewhat transitional between young stars ($t\sim1$ Myr) with optically thick disks (Koerner & Sargent 1995; Mannings, Koerner, & Sargent 1997) and "Vega-type" stars (cf. Backman & Paresce 1993).

2. OBSERVATIONS AND RESULTS

We observed HR 4796 with JPL's mid-infrared camera MIRLIN at the f/40 bent-Cassegrain focus of the Keck II telescope on UT 16 March 1998. MIRLIN employs a Boeing 128 × 128 pixel, high-flux Si:As BIB detector with a plate scale at Keck II of 0".14 per pixel. The latter was determined by scanning a star across both MIRLIN's field of view and that of the Keck II guide camera for which the plate scale has been measured. The associated field of view was 17".5. Background subtraction was carried out by chopping the secondary mirror at a 4 Hz rate with 8" throw in the north-south direction and by nodding the telescope a similar distance in the eastwest direction after co-adding a few hundred chop pairs. Observations were carried out in filters centered at $\lambda = 12.5, 20.8$, and 24.5 µm with widths 1.2, 1.7, and 0.8 µm and for onsource integration times 6, 17, and 6 minutes, respectively. Small dither steps were taken between chop-nod cycles. Source images on the double-differenced frames were shifted and added to make the final 64×64 (8".3 \times 8".3) images. Infrared standards α Scorpii, σ Scorpii, and α Lyrae were observed in the same way at similar air masses. An additional sequence of

¹ Jet Propulsion Laboratory, California Institute of Technology, 4800 Oak Grove Drive, Pasadena, CA 91109.

² University of Pennsylvania, 4N14 DRL, 209 South 33rd Street, Philadelphia, PA 19104-6396.

³ Franklin and Marshall College, Department of Physics and Astronomy, P.O. Box 3003, Lancaster, PA 17604-3003.

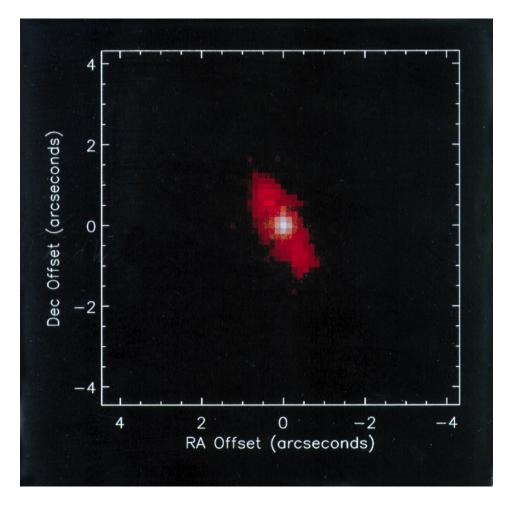


Fig. 1.—Composite two-color image of the emission from HR 4796 at $\lambda = 12.5$ (cyan) and 20.8 μ m (red). Registration was accomplished by taking images at the same telescope position and rapidly cycling between both filters.

images was obtained by alternating rapidly between the 12.5 and 20.8 μ m filters with no telescope offsets in order to accurately register images at both wavelengths.

A two-color rendition of the emission from HR 4796 at $\lambda=12.5$ and 20.8 μm is displayed in Figure 1. The underlying images are shown separately in Figures 2a and 2b. Peak 12.5 μm emission is compact and centered on an elongated source at 20.8 μm . At $\lambda=12.5$ μm , a peak flux density of 184 \pm 18 mJy comprises nearly all of the point-like emission rising above a low-level plateau. Fainter emission accounts for an additional 40 mJy and is slightly extended to the northeast and

southwest. We estimate the stellar photospheric emission to be 122 mJy at this wavelength by comparison with flux densities for α Lyr at $\lambda = 10 \ \mu m$ (Tokunaga 1998) and assuming similar temperatures, $M_V = 5.80$ for HR 4796 and 0.03 for α Lyr. This implies a total excess that is nearly equal to the photospheric emission; half of this arises from very near the star. In the corresponding image at 20.8 μm , emission is elongated ~3" at P.A. 30° with total flux density 1.88 \pm 0.2 Jy, consistent with the 20 μm bolometric measurement of Jura et al. (1993) (1.86 Jy). Measurements at $\lambda = 24.5 \ \mu m$ look roughly similar and have total flux density 2.27 \pm 0.7 Jy. Surprisingly, the center

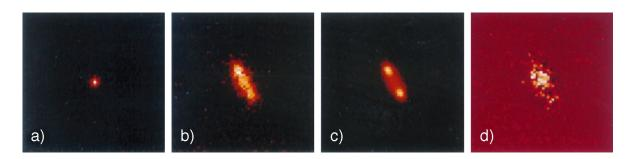


Fig. 2.—(a) Image of the intensity of emission from HR 4796 at $\lambda = 12.5$. (b) As in (a), but at 20.8 μ m. (c) Model of the 20.8 μ m emission from a flat dusty disk with a 55 AU inner hole and a central star with flux density matched to that of HR 4796. The model was generated as described in the text and convolved with a point-spread function derived from a standard star. (d) Residuals from the subtraction of the model from the image with exaggerated intensity scale. Excess 20.8 μ m emission near the star has a flux density of 96 mJy.

| TABLE 1 | | | | | | | | |
|---------|-----------|-----|----|------|--|--|--|--|
| FLUX | DENSITIES | FOR | HR | 4796 | | | | |

| $\lambda_{\rm eff} \ (\mu { m m})$ | δλ (μm) | Flux Density (Jy) | Uncertainty (Jy) | Photosphere (Jy) | Excess (Jy) |
|------------------------------------|------------|----------------------|------------------|------------------|-------------------|
| 12.5 | 1.2 | 0.223 | 0.018 | 0.122 | 0.101 ± 0.018 |
| 20.8 | 1.7 | 1.880 | 0.170 | 0.047 | 1.813 ± 0.170 |
| 24.5 | 0.8 | 2.270 | 0.700 | 0.033 | 1.994 ± 0.700 |
| 12.0 | 6.5 | 0.309 | 0.028 | 0.136 | 0.173 ± 0.028 |
| 25.0 | 11.0 | 3.280 | 0.13 | 0.032 | 3.250 ± 0.130 |
| 60.0 | 40.0 | 8.640 | 0.43 | 0.006 | 8.630 ± 0.430 |
| 100.0 | 37.0 | 4.300 | 0.34 | 0.002 | 4.300 ± 0.340 |
| 800.0 | 100.0 | < 0.028 | | | |

of the 20.8 μ m structure is not coincident with the peak emission but lies between bright peaks located at each end. Below, we interpret this morphology as arising from a nearly edge-on circumstellar disk with an inner hole and investigate its properties with the aid of a simple model.

3. MODELING AND DISCUSSION

Our measured flux densities are listed in Table 1 and plotted in Figure 3 together with color-corrected *IRAS* measurements and an upper limit obtained with the James Clerk Maxwell Telescope at $\lambda = 800~\mu m$ by Jura et al. (1993). The spectral distribution of the flux densities exhibits a nearly blackbody shape that peaks at $\lambda \approx 60~\mu m$, well away from the maximum stellar photosphere emission. It can be reproduced by emission from a model disk with mass approximately 1.0 M_{\oplus} that is largely devoid of radiating particles inside a radius of a few times 10 AU (Jura et al. 1995, 1998). In order to uniquely constrain the spatial distribution of dust, however, it is desirable to gain the maximum amount of information from images that resolve the circumstellar material.

The optically thin radiation from an annulus of width dr and radius r in a flat dusty circumstellar disk is estimated by Back-

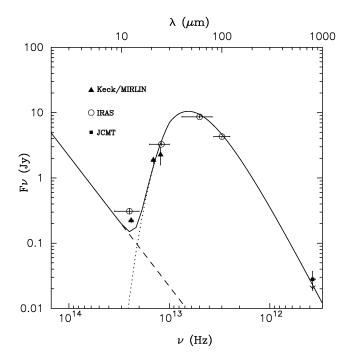


Fig. 3.—Plot of the flux densities for HR 4796 listed in Table 1. The solid curve marks the total emission from the stellar photosphere (*dashed line*) and a model of the emission from a disk with 55 AU inner hole (*dotted line*).

man, Gillett, & Witteborn (1992) to be

$$f(r) = \tau_{r_0} \left(\frac{r}{r_0} \right)^{\gamma} \epsilon_{\lambda} B[T_p(r), \lambda] \left(\frac{2\pi r dr}{D^2} sr \right) Jy,$$

where τ_{r_0} is the geometrical optical depth perpendicular to the disk plane at a fiducial radius r_0 , T_p is the particle temperature, ϵ_{λ} is the particle radiative efficiency relative to a blackbody, and D is the 67 pc distance to HR 4796. For a distribution of grains with effective size, λ_0 , we assume $\epsilon_{\lambda} = 1$ for $\lambda < \lambda_0$ and $\epsilon_{\lambda} = (\lambda/\lambda_0)^{-1}$ for $\lambda > \lambda_0$ (see Appendix D of Backman et al. 1992 for the relation between λ_0 and a particle size distribugrain temperature is then The $468(L_*/\lambda_0)^{0.2}(r/1 \text{ AU})^{-0.4}$, where L_* is the stellar luminosity in solar units. HR 4796 has a temperature similar to α Lyr with $M_V = 5.80$ at D = 67 pc. Then, assuming $L_* = 54$ L_{\odot} , $M_V = 0.03$, and D = 8.1 pc for α Lyr, we find $L_* = 18.1$ L_{\odot} for HR 4796. Parameters that remain to be determined include λ_0 , power-law index of the optical depth γ , inner and outer radii r_{in} and r_{out} , τ_{r_0} , inclination angle i (from face-on), and position angle θ .

The morphology of the 20.8 μ m emission in Figure 2b provides a useful constraint on $r_{\rm in}$, i, θ , and τ_{r_0} under the assumption of a single power-law structure to the radial optical depth. However, it does little to constrain r_{out} , γ , and λ_0 . The latter can be better determined from fits to the flux density distribution, especially if values of the former can be derived from a fit to the image. In both cases, we choose to evaluate the uncertainties in the range of acceptable parameter values by calculating the probability of the models given the data. We use the above formulation to simulate both the image and the flux density distribution and calculate the reduced χ^2 over the range of parameter values. The associated probability of the data given the model is taken to be $P = e^{-x^2}$. The probability of the model given the data is then estimated by summing and normalizing the probabilities over the whole range of parameter space considered. For the estimate of i, individual probabilities are scaled by cos i to account for the a priori expectation that the system is oriented edge-on (see Lay, Carlstrom, & Hills 1997 for a more detailed description of this Bayesian approach).

densities in order to determine orientation parameters i and θ . The most likely values of these were then taken in a second model fit while varying $r_{\rm in}$, τ_{r_0} , and γ . Assuming the best values from the latter, a repeat fit to i and θ was completed as a check. The final results for i and θ agreed with the initially derived values $i = 72 {}^{\circ +6^{\circ}}_{-9^{\circ}}$ and $\theta = 28^{\circ} \pm 6^{\circ}$.

To test for the presence and size of any clearing in the disk, we considered a range of values for γ and τ_{r_0} , since these also affect the radial intensity of emission. The value of γ was varied between 0 and -2.5; τ_{r_0} was considered over the range $10^{-5} < \tau_{50\,\mathrm{AU}} < 1$. The appearance of the 20.8 μ m emission is not sensitive to increases in the choice of outer radii larger than the boundary of emission in the image, since the temperature rapidly decreases to levels at which emission is negligible at that wavelength; we adopted $r_{\mathrm{out}} = 125\,\mathrm{AU}$. The resulting estimate of r_{in} is evident in the plot in Figure 4. It is clear from this figure that the source of emission in Figure 2b cannot extend inward to within 20 AU of the star as an extrapolation of a single power-law profile to the radial optical depth. In fact, the inner radius of the disk is estimated to be a good deal larger, $r_{\mathrm{in}} = 55 \pm 15\,\mathrm{AU}$.

The most probable model is displayed together with the residuals in Figures 2c and 2d. It is apparent that, although the presence of a hole leads to a good match with the outer disk, some emission close to the star remains in the residual image. This emission looks similar to the 12.5 μ m image in appearance and may have a common origin in a warmer population of dust grains near the star with greatly decreased optical depth relative to that of the outer disk. The unresolved flux density in excess of the stellar photosphere is 62 mJy at $\lambda = 12.5 \mu m$; excess residual flux density at $\lambda = 20.8 \mu m$ is 96 mJy. These values suggest mean temperatures of 200-300 K and associated distances from the star of 3-6 AU, depending on whether the grains are the same size as in the outer disk or radiate as blackbodies. It holds in either case that the majority of grains giving rise to the emission lie well interior to the 55 AU radius of the hole and in a radial zone that corresponds to that of the zodiacal dust in our own solar system.

The properties of the outer disk are best estimated with measurements of the emission at far-infrared and millimeter wavelengths that probe cold dust (cf. Beckwith et al. 1990). Assuming an inner radius derived from our fit to the high-resolution 20.8 μ m image, we try to estimate these properties with a model of the spectral distribution of flux densities. In addition to *IRAS* fluxes and an upper limit at $\lambda = 800~\mu$ m, our measurements in narrow bands at $\lambda = 12.5$, 20.8, and 24.5 μ m provide new constraints on the distribution of material. Our image at 12.5 μ m demonstrates further that much of the infrared excess at that wavelength does *not* arise from the "disk" outside $r_{\rm in} = 55~{\rm AU}$. Consequently, we do not attempt to fit either that measurement or the *IRAS* 12 μ m flux density.

We varied four parameters, $\tau_{50\,\mathrm{AU}}$, γ , r_{out} , and λ_0 , over the ranges, $10^{-5} < \tau_{50\,\mathrm{AU}} < 1$, $-4.5 < \gamma < 0$, $56\,\mathrm{AU} < r_{\mathrm{out}} < 200\,\mathrm{AU}$, and $10\,\mu\mathrm{m} < \lambda_0 < 80\,\mu\mathrm{m}$ in a fit to all flux densities at wavelengths longer than $20\,\mu\mathrm{m}$ plotted in Figure 3. Flux from the inner region was derived from a fit to the "point-source" flux densities at 12.5 and 20.8 $\mu\mathrm{m}$ and subtracted (89, 88, 23, and 6 mJy at 24.5, 25, 60, and $100\,\mu\mathrm{m}$). The preferred parameter values are $r_{\mathrm{out}} \approx 55-80\,\mathrm{AU}$ and $\lambda_0 \approx 10-40\,\mu\mathrm{m}$; $\tau_{50\,\mathrm{AU}}$ and γ are not well determined within these ranges. Unless maintained by some orbiting body, an extremely narrow ring is probably too short-lived to be likely. Consequently, we assume $r_{\mathrm{out}} = 80\,\mathrm{AU}$ for the model plotted in Figure 3, together with $r_{\mathrm{in}} = 55\,\mathrm{AU}$, $\lambda_0 = 30\,\mu\mathrm{m}$, $\tau_{50\,\mathrm{AU}} = 0.065$, and $\gamma = -2.0$.

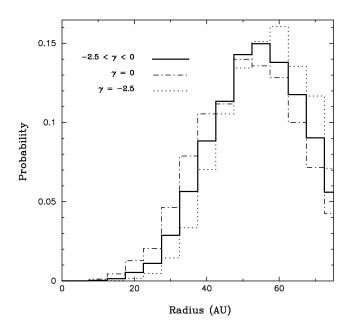


Fig. 4.—Plot of the probability distribution for values of the radius of an inner hole in the disk. As described in the text, the radial power-law index of the geometric optical depth was also varied from $\gamma=-2.5$ to 0.0. The distribution over all values of γ is shown as a solid line. That for $\gamma=0.0$ is plotted as a dash-dotted line and for $\gamma=-2.5$ as a dotted line.

4. SUMMARY AND CONCLUSIONS

These observations provide direct evidence for the existence of a disk around the young A0 star HR 4796, with size and orientation that agree with the results of an independent discovery (Jayawardhana et al. 1998). Further, the morphology of emission at $\lambda = 20.8 \ \mu m$ reveals an inner hole in the disk with radius 55 \pm 15 AU. Emission in excess above the photosphere at 12.5 µm arises predominantly from a region interior to this radius. When compared with excess 20.8 μ m emission at this location, the 12.5 μ m radiation yields a source temperature of a few hundred K, corresponding to a radial distance of a few AU from the central star. The outer and inner components of the dust distribution are analogous, respectively, to the Kuiper Belt and zodiacal components of dust within our own solar system (Backman et al. 1997). Taken together, these properties are startlingly like those believed to have existed in the late bombardment stage of the early solar system, when collisions between cometesimals in the outer solar system and between planetesimals or asteroids in a terrestrial planet-forming zone were likely to have generated a large population of smaller dust grains distributed in much the same way as those around HR 4796.

We wish to thank Robert Goodrich, operator assistants Ron Quick and Joel Aycock, and the W. M. Keck Observatory (WMKO) summit staff for helping to adapt and operate MIRLIN at the Keck II visitor instrument port. Our heartfelt thanks extend especially to director F. Chaffee for supporting the use of MIRLIN at WMKO. We are also indebted to M. Jura for many helpful discussions and to R. Jayawardhana and L. Hartmann for sharing results prior to publication.

Development of MIRLIN was supported by the JPL Director's Discretionary Fund and by an SR+T award from NASA's Office of Space Science. The use of MIRLIN at the Keck Observatory was supported by an award from NASA's Origins

program. Portions of this work were carried out at the Jet Propulsion Laboratory, California Institute of Technology, under contract with the National Aeronautics and Space Administration. Data presented herein were obtained at WMKO, which is operated as a scientific partnership between Caltech, University of California, and NASA, and was made possible by the generous financial support of the W. M. Keck Foundation.

REFERENCES

Backman, D. E., Gillett, F. C., & Witteborn, F. C. 1992, ApJ, 385, 670

Backman, D. E., & Paresce, F. 1993, in Protostars and Planets III, ed. E. H. Levy & J. I. Lunine (Tucson: Univ. Arizona Press), 1253

Backman, D. E., Werner, M. W., Rieke, G. H., & Van Cleve, J. E. 1997, in ASP Conf. Ser. 122, From Stardust to Planetesimals, ed. Y. J. Pendleton & A. G. G. M. Tielens (San Francisco: ASP), 49

Beckwith, S. V. W., Sargent, A. I., Chini, R. S., & Güsten, R. 1990, AJ, 99, 924

de Geus, E. J., de Zeeuw, P. T., & Lub, J. 1989, A&A, 216, 44

Houk, N. 1982, in Michigan Spectral Catalog (Ann Arbor: Univ. Michigan Press), 3

Jayawardhana, R., Fisher, S., Hartmann, L., Telesco, C., Pina, R., & Fazio, G. 1998, ApJ, 503, L79

Jura, M. 1991, ApJ, 383, L79

Jura, M., Ghez, A. M., White, R. J., McCarthy, D. W., Smith, R. C., & Martin, P. G. 1995, ApJ, 445, 451 Jura, M., Malkan, M., White, R., Telesco, C., Pina, R., & Fisher, R. W. 1998, ApJ, in press

Jura, M., Zuckerman, B., Becklin, E. E., & Smith, R. C. 1993, ApJ, 418, L37 Kalas, P., & Jewitt, D. 1995, Ap&SS, 223, 167

——. 1996, AJ, 111, 1347

Koerner, D. W., & Sargent, A. I. 1995, AJ, 109, 2138

Lagage, P. O., & Pantin, E. 1994, Nature, 369, 628

Lay, O. P., Carlstrom, J. E., & Hills, R. E. 1997, ApJ, 489, 917

Mannings, V., Koerner, D. W., & Sargent, A. I. 1997, Nature, 388, 555

Pantin, E., Lagage, P. O., & Artymowicz, P. 1997, A&A, 327, 1123

Smith, B. A., Fountain, J. W., & Terrile R. J. 1992, A&A, 261, 499

Smith, B. A., & Terrile, R. J. 1984, Science, 226, 4681

Stauffer, J. R., Hartmann, L. W., & Barrado y Navascues, D. 1995, ApJ, 454, 910

Tokunaga, A. 1998, in Astrophysical Quantities, ed. A. N. Cox (4th ed.; London: Dover), in press